


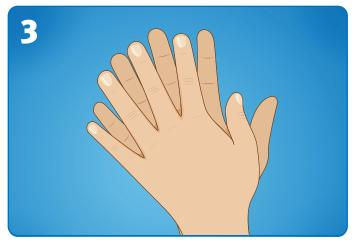


## **6 Steps of Hygienic Hand Disinfection**

Hand disinfection according to the European Standard EN 1500.




Rub the disinfectant between the palms and onto the wrists.




Rub both palms against each other, with the fingers spread out and intersecting.



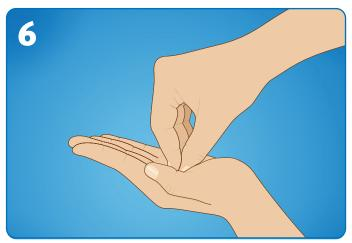
Rub the right thumb circularly in the closed palm of the left hand, and vice versa.



Rub the right palm over the back of the left hand, and vice versa.



Clasp the upper side of the fingers with the palm of the adjacent hand.



Circularly move the closed fingertips of the right hand on the left palm, and vice versa.